Primary lithium battery

LS 14250

3.6 V Primary lithium-thionyl chloride (Li-SOCl₂) High energy density ½ AA-size bobbin cell



Benefits

- High voltage response, stable during most of the lifetime of the application
- Wide operating temperature range (-60°C/+85°C)
- Low self-discharge rate (less than 1 % per year of storage at +20°C)
- Easy integration into compact systems
- Superior resistance to atmospheric corrosion

Key features

- Stainless steel container and end caps (low magnetic signature)
- Hermetic glass-to-metal sealing
- Non-flammable electrolyte
- Compliant with IEC 60086-4 safety standard and IEC 60079-11 intrinsic safety standard (class T4 assignment)
- Underwriters Laboratories (UL)
 Component Recognition
- Non-restricted for transport/ Non-assigned to Class 9 according to the UN Recommendations on the transport of dangerous goods
 Model Regulations
- · Manufactured in France, UK, China

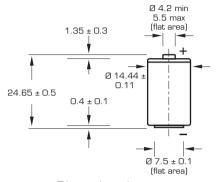
Main applications

- Utility metering
- Automatic meter reading
- Alarms and security devices
- Tollgate systems
- Memory back-up
- Computer real-time clocks
- Tracking systems
- Automotive electronics
- Professional electronics

Cell size referen	ces		½ R6 – ½ AA
Electrical characteri	stics		
(typical values relative to	cells stored for one year or l	less at +30°C max.)	
	cut-off. The capacity restored ain, temperature and cut-off)	I by the cell varies	1.20 Ah
Open circuit voltage	at +20°C)		3.67 V
Nominal voltage	at 0.1 mA +20°C)		3.6 V
Nominal energy			4.32 Wh
undischarged cells with 3.0 V. The readings matemperature, and the ce	ulses, drained every 2 mn at 10 µA base current, yield vol by vary according to the pulse ell's previous history. Fitting th n severe conditions. Consult S	tage readings above characteristics, the e cell with a capacitor	
Maximum recommended (Higher currents are po			35 mA
	recommended) for more severe conditions, c	onsult Saft)	+30°C (+86°F) max
Operating temperature range (Operation above ambient T may lead to reduced capacity and lower voltage readings at the beginning of pulses. Consult Saft)			-60°C/+85°C (-76°F/+185°F)
Physical characteris	tics		
Diameter (max)			14.55 mm (0.57 in)
Height (max)			25.15 mm (0.99 in)
Typical weight			8.9 g (0.3 oz)
Li metal content			approx. 0.3 g

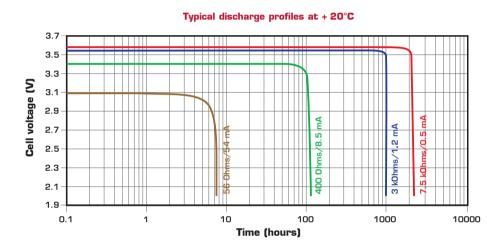


LS 14250



Dimensions in mm.

Voltage plateau versus Current and Temperature (at mid-discharge) 3.7 3.6 3.5 30°C 3.4 Cell voltage (V) 3.3 3.2 3.1 3.0 2.9 2.8 -40℃ 2.7 2.6 2.5 0.01 0.1 10 100 Current (mA)



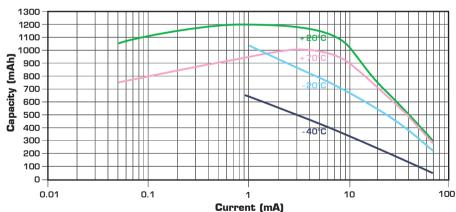
Storage

 The storage area should be clean, cool (preferably not exceeding +30°C), dry and ventilated.

Warning

- Fire, explosion and burn hazard.
- Do not recharge, short circuit, crush, disassemble, heat above 100°C (212°F), incinerate, or expose contents to water.
- Do not solder directly to the cell (use tabbed cell versions instead).

Restored Capacity versus Current and Temperature (2.0 V cut-off)



Doc. Nº 31072-2-0909

Information in this document is subject to change without notice and becomes contractual only after written confirmation by Saft.

For more details on primary lithium technologies please refer to Primary Lithium Batteries Selector Guide Doc N $^\circ$ 31048-2.

Published by the Communications Department.

Photo credit: Saft

Société anonyme au capital de 31 944 000 \in

RCS Bobigny B 383 703 873

Produced by Arthur Associates Limited.

